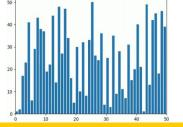


Kenmore-Town of Tonawanda UFSD Office of Instructional Data & Accountability Spring Update



Student Daily Attendance





Frank J. Spagnolo - Dir. of Data and Accountability

May 13 - BOE Presentation

District Attendance Rates

Average Daily Attendance September to March 31

Year over Year Results Based on NYS Data Warehouse Reporting System





District Attendance Rates

Average Daily Attendance September to March 31

Year over Year Results Based on NYS Data Warehouse Reporting System





District Attendance Rates

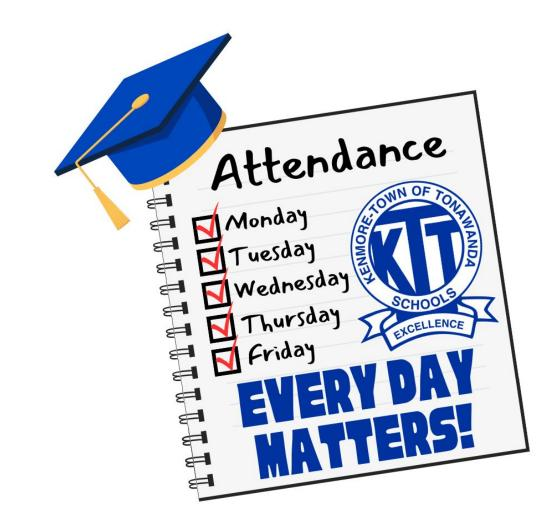
Average Daily Attendance September to March 31

Year over Year Results Based on NYS Data Warehouse Reporting System



NOTGOOD ENOUGH





District Attendance Rates

Average Daily Attendance September to March 31

Year over Year Results Based on NYS Data Warehouse Reporting System



NOTGOOD ENOUGH




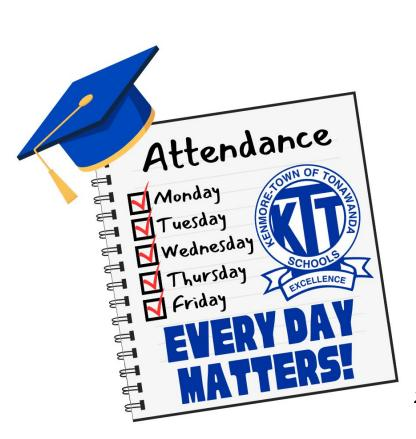


District End of Year Attendance Campaign

FINISH STRONG!

Two Months. One Mission. Be Present. Be Counted.





District End of Year Attendance Campaign

FINISH STRONG!

Two Months. One Mission. Be Present. Be Counted.

- 1. All staff encouraged to connect meaningfully with at least two students.
- 2. Focused on building strong, supportive relationships.
- 3. Aimed to motivate students to finish the school year successfully.




Ken-Ton Cup

Traveling Trophy







Week 1 Winners

Franklin Elementary Hoover Middle Kenmore JR.SR. HS

Week 2 Winners

Edison Elementary Hoover Middle Kenmore West HS

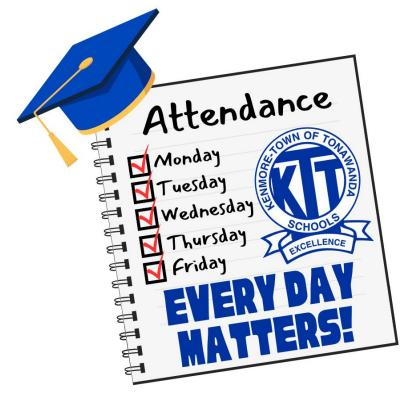




Traveling Trophy







District End of Year Attendance Campaign

FINISH STRONG!

Two Months. One Mission. Be Present. Be Counted.

